
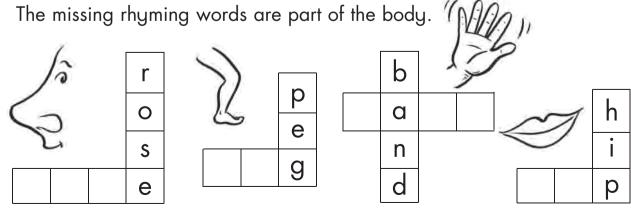
# Body parts

### •• Naming words

Name the parts of the body. Use the words in the box.



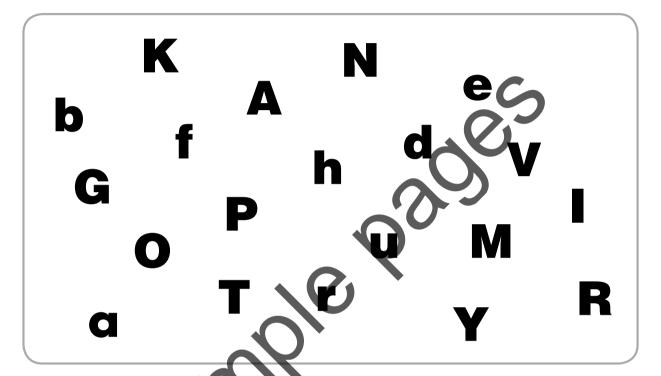


### Capital letters

Here are the capital letters.

A B C D E F G H I J K L M N O P Q R S T U V W X Y Z

Circle the capital letters.



## Moving on

Cut out different body parts from pictures in magazines.

Paste them together to make a silly picture.

Label parts of the body.



#### Introducing

Eddie Exclamation.
Look out for him.
He is hiding in each unit.
Can you find him?

<sup>•</sup> Sentence development and punctuation: Capital letters Parts of speech: Common nouns Word knowledge: Rhyming words Enrichment: Labelling body parts – nouns

## In the house

### · Capital letters

Capital letters are used to begin sentences.

Colour in the capital letters that start the sentences below.



My house is made of bricks.

t has four bedrooms.

here is a vegetable patch outside.


We also have a water tank.



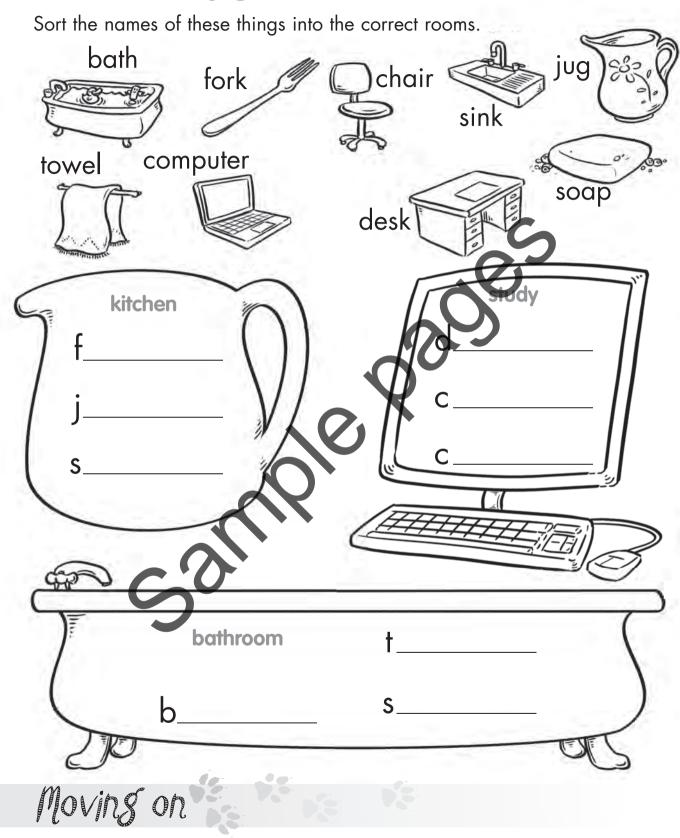
Two words joined together can make one word.

Make one big word from the two smaller words.





### •••• Where do they go? •••••••••



Draw six things found in the laundry. Label them.

## Our school

#### • Capital letters

Capital letters are used to start sentences.

Put a circle around all the capital letters that you can see.

Many children go to our school.

At school we learn many things

We play games at lunch time

Our teacher is terrific. We like school.



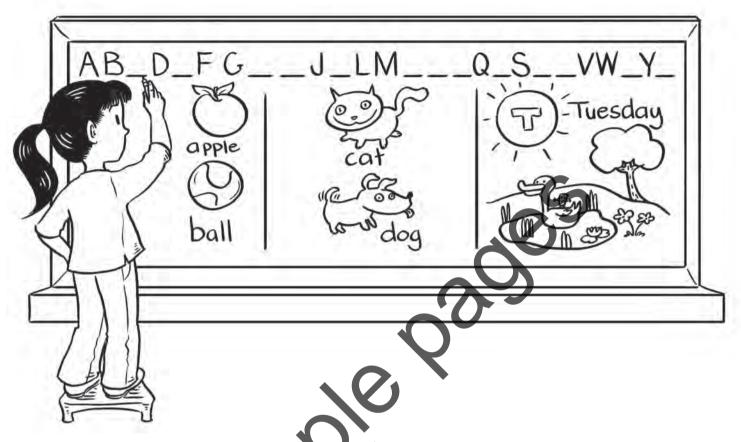
#### Naming words

Have a look outside your classroom window. Draw some of the things you can see and write the naming words for them.



## •••• Alphabetical order

Help Jin fill in the missing letters across the top of the whiteboard.



Write the capital letter that comes after:

A \_\_\_\_\_ R \_\_\_\_

W\_\_\_\_

N \_\_\_\_

Moving on

Make a list of all the naming words inside the classroom that you can see.

#### For the teacher

Make a list of different naming words from outside. Paste the words onto a window.

## **Families**

## • • • • People's names





Sally Anna

Tom

Names of people begin with a capital letter.

Fill in the missing names.

is Tom's father.

is Tom's mother.

is Tom's sister.





Male

boy \_

brother

father

grandfather mother

**Female** 

grandmother

girl

sister



#### •••• Full stops

Put in the **full stop** at the end of each sentence. Trace the capital letters.

We like fishing
This is our boat



Write a sentence about your family.

# Movins on

Draw a picture of your family. Write their names.

#### (Remember)

People's names begin with capital letters.





## Going places





Names of places begin with a capital letter.

Finish these signposts with these place names

Melbourne

Perth

Where do you live

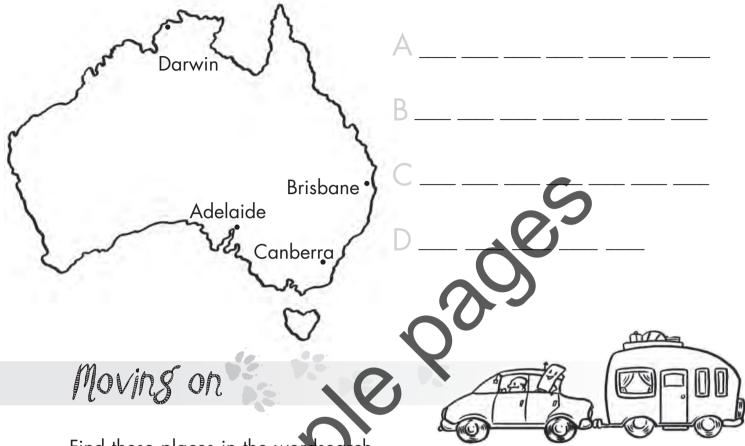
Full stops

Can you put the full stops into Tanya's story?



#### Alphabetical order

Finish the names of these places so they are in alphabetical order.



Find these places in the wordsearch.

Sydney • Perth • Melbourne • Canberra • Hobart • Darwin

| 8 | y | Ta) | n | e | ( <del>)</del> | W | а | n | е |
|---|---|-----|---|---|----------------|---|---|---|---|
| f | n | m   | С | d | Р              | е | r | t | h |
| С | M | е   |   | b | 0              | U | r | n | е |
| n | S | d   | С | d | g              | f | S | y | m |
| С | а | n   | b | е | r              | r | а | С | h |
| S | y | m   | С | Н | 0              | b | а | r | t |
| f | S | D   | а | r | W              | i | n | d | n |

<sup>•</sup> Sentence development and punctuation: Full stops Parts of speech: Proper nouns – places Word knowledge: Alphabetical order **Enrichment:** Proper nouns